## Confined Spaces May Be Dangerous and Must Be Identified

# According to OSHA, a confined space is a space that:

 Is large enough and configured in a way that an employee can enter into it to perform work

- · Has limited or restricted means for entry or exit
- Is not designed for continuous employee occupation

Confined space locations may include:

Sewers
Tanks
Tanks
Vaults
Boilers
Crawl Spaces
Pull Pits
Bins
Acid Pits
Tubs
Ducts
Ducts
Vessels
Vessels

Entering into any of these areas may be necessary for getting the job done, but it could be made safer through proper identification!

# When working with confined spaces, trusting your senses is never good enough

- All confined spaces must be considered dangerous and marked as such
- Employees and workers must be kept safe from unexpected hazardous conditions when entering a confined space
- Just assuming a confined space is safe could result in serious injury or death
- The Standard requires that the workplace be evaluated to determine if the spaces to be entered are permit-required confined spaces
- The spaces are to be previewed for hazardous atmosphere to human exposure, such as, flammable and toxic gas, vapor or mist, high oxygen concentrations or oxygen deficiencies, and any other safety or health hazards
- When a space is identified as dangerous, warning signs must be posted

### Develop a written permit confined space program

Create confined space entry documentation and implement it in accordance with the Standard. Make the written program readily available and accessible for review by employees and other workers.

A Permit-Required Confined Space Program includes the employer's overall program for:

- · Authorizing the entry of properly trained employees and supervisors
- · Protecting employees from permit confined space hazards
- · Regulating worker entry into permit confined spaces

We provide confined space identification products to help keep your employees aware of the hazards associated with confined spaces and keep them safe!



29 CFR § 1910.146 Confined space means a space that: (1) Is large enough and so configured that an employee can bodily enter and perform assigned work; and (2) Has limited or restricted means for entry or exit...; and (3) Is not designed for continuous employee occupation.









**Barriers** 

#### **CONFINED SPACE**

### Man-Way Cross™ Barrier

#### Cross out open entryway to a confined space.

- · Crossbuck design fits onto bolt pattern of vertical confined space entry
- · Attention-getting diagonal red-white stripes are surface-printed and UV overlaminate protected
- · Adjustable crossbuck pivots flat for easy transport and storage
- Crossbuck arms measure 5 3/4" x 42" with 1 1/2" x 9" slotted cutouts at each end
- + 11 1/2" x 11 1/2" octagonal sign is printed on polyethylene plastic
- Fits 22" to 38" outside bolt-to-bolt\*
- Both materials are protected by Duck Armor<sup>™</sup>
- Crossbucks available in two materials:
- **Standard** style is polycarbonate plastic durable to withstand initial impacts and scratches
- Heavy-Duty style is Aluma-Lite™ combines aluminum and thermoplastic core for high strength and impact protection

| Style      | Material    | Price / Each |
|------------|-------------|--------------|
| Standard   | Plastic     | call         |
| Heavy-Duty | Aluma-Lite™ | call         |

\* To verify proper fit of the Man-Way Cross ™ Barrier for your entryway, measure the length across the entryway from bolt to bolt; then measure the bolt diameter and compare to slot width.





#### Custom Man-Way Cross™ Barrier Legends

Customize the legend to meet your company's need by completing the information below. Please contact us and refer to part number by material for a quote.

Plastic

Aluma-Lite™

DANGER

CONFINED SPACE

ENTER BY

PERMIT ONLY

CXB631

CXB640

Quantity breaks available. Contact us for a quote.

|   | Material    | No.    |
|---|-------------|--------|
| 1 | Plastic     | CXB555 |
|   | Aluma-Lite™ | CXB655 |

### **Flanged Pipe Barrier Kit**

A simple solution for your OSHA-required confined space warning. The adjustable cross arms are designed to fit a variety of hatch openings, featuring a radial fit U-shaped lip design that hooks directly onto the outer flange securely holding it in place. Centre post design accommodates a padlock and lockout tag or hasp for multiple lockouts.

- Eye-catching red and white diagonally striped cross arms with centre danger message stops unauthorized entry.
- Unique adjustable flange mounting requires no bolting
- Constructed from heavyweight aluminum, withstands bangs, scratches, and harsh industrial environments.
- Kit includes two-piece Flanged Pipe Barrier, one keyed differently lock, and one 5 pack of lockout tags
- Available in 3 sizes

To order, add size code after part number: Small - SM, Medium - MD, Large - LG

| Size   | Fits Flange Diameter | Price / Kit |
|--------|----------------------|-------------|
| Small  | 18" and 20"          | call        |
| Medium | 22" and 24"          | call        |
| Large  | 26" and 28"          | call        |









29 CFR 1910.146(c)(2) If the workplace contains permit spaces, the employer shall inform exposed employees, by posting danger signs or by any other equally effective means, of the existence and location of and the danger posed by the permit spaces.

491



More Products on Our Website! | Kaccuform. |

**Barriers** 





#### Prevents immediate entry by blocking access with confined space DANGER message.

· Barrier fits right inside the manhole, visible only when the cover lid is removed

**MANHOLE COVER STYLES** 

· Lightweight molded plastic withstands harsh environments

- Two large slots in the inner ring prevent water and debris accumulation; slots facilitate air circulation to avoid trapping hazardous gases inside
- 11 1/2" octagon-shaped label alerts workers to require permit before entry
- · Two "NO STEP" vinyl labels for the lip prevent applying any weight to the barrier

| CONFINED S<br>ENTER E<br>PERMIT O   | SPACE<br>BY        | CONFINEL<br>ENTRY C<br>FOLLOW ALL<br>SPACE EN<br>PROCED                           | D SPACE<br>CAN BE<br>AL<br>CONFINED |  | D SPACE<br>PERMIT<br>IRED         | and provide the n | your manhole cover to<br>neasurements noted.<br>y manhole cover diame                             | -                        | hown below                |
|---|--------------------|---|-------------------------------------|--|-----------------------------------|-------------------|---|--------------------------|---------------------------|
| 24" - 26"<br>26 1/2" - 30"  | MWB207<br>MWB227   | 24" - 26"<br>26 1/2" - 30"  | MWB206<br>MWB226                    | 24" - 26"<br>26 1/2" - 30"                                     | MWB209<br>MWB229                  | Style B - Specif  | y manhole cover diame   | .ter.                    | ~~~~                      |
| CONFINED S<br>CONFINED S<br>MAZARDO<br>ATMOSPHE<br>AR SUPPLIES<br>REQUIRED S<br>ENTRY<br>24" - 26"<br>26 1/2" - 30" | SPACE<br>US<br>ERE | CONFINED<br>PERMIT RE<br>DO N<br>ENT<br>24" - 26"<br>26 1/2" - 30"                | SPACE<br>QUIRED<br>OT               | CONF<br>SPA<br>PERMIT R<br>FOR E<br>24" - 26"<br>26 1/2" - 30" |                                   | M1  -<br>M2       | COVER TOP DIAMETER  | <u> </u>                 | I):<br>COVER<br>THICKNESS |
|   | SPACE              | UNAUTHORIZED ENTR<br>CONTACT: CONFINED SPACE MA<br>BLDG:<br>HAZARDS:<br>TEST FOR: | SPACE<br>QUIRED<br>RY PROHIBITED    | Hov<br>V   | Select La<br>Select La<br>24" = M | WB207             | Add Manhole Cover Style lett<br><b>IOTE:</b> For Style C, you mus<br>is outlined in the diagram a | st also provide<br>bove. | e the additional in       |
| FOR ENTR  | Y                  | CLASS:<br>SPACE NUMBER:   |                                     |  |                                   | Fits Dia.         |   | Price / Ea               | ch                        |

MWB202

**MWB222** 

Add Manhole Cover Style letter to part number: Style A = MWB207A NOTE: For Style C, you must also provide the additional information as outlined in the diagram above.

|   | Fits Dia.     | Price / Each |
|---|---------------|--------------|
| - | 24" - 26"     | call         |
|   | 26 1/2" - 30" | call         |



24" - 26"

26 1/2" - 30"

### **Custom Manhole** Warning Barrier™

MWB210

**MWB230** 

Specify your desired OSHA heading, custom legend, and manhole cover style. Refer to the part numbers by size, and contact us for a quote.

24" - 26"

26 1/2" - 30"

| <b>OUSTOM</b> | OSHA<br>Signal<br>Header |               |        |
|---------------|--------------------------|---------------|--------|
| CUSIOM        |                          | Fits Dia.     | No.    |
| CUSTOM        | Your                     | 24" - 26"     | MWB215 |
|               | Custom                   | 26 1/2" - 30" | MWB225 |
|               | Legend                   |               |        |

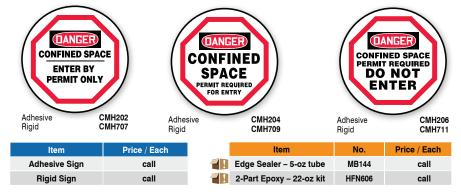
Barriers

#### **CONFINED SPACE**

### **Manhole Cover Signs**

#### Prevent unauthorized entry and remind workers to follow confined space procedures.

- · Install sign on the manhole cover to identify it as an OSHA confined space
- · Danger signs are visible at all times to identify confined space below
- Attention-getting, stop sign-style octagonal image is 17" diameter; features bold color and confined space warning message
- · Available in two materials:
- Adhesive Sign Flexible; overlaminated with clear, protective, pebble-textured surface for added durability. Edge Sealer improves adhesion (sold separately)
- Rigid Sign Acrylic plastic is durable to withstand impacts, scratches, and heavy traffic. Four 3/8" drilled holes for bolt mount. 2-Part Epoxy improves adhesion (sold separately)







Manhole Cover Signs are available in custom legends. Please contact us for details and refer to part number for a quote.

| Item       | Adhesive Sign No. | Rigid Sign No. |  |
|------------|-------------------|----------------|--|
| 17" dia    | CMH245            | CMH745         |  |
| Other size | CMH255            | CMH755         |  |

### **Manhole Guard**

#### Enhance the safety of an open manhole.

Durable, rugged plastic cylinder inserts directly into the open manhole. The wide outer ring with 6" rise prevents items from falling directly down and minimizes the risk of slips and falls when passing by open hole.

- · Fits round manholes and storm drain openings from 20"-24"
- · Bright orange color provides high visibility
- · Molded-in grab handles allow for easy lifting

#### Accessories

Hose Guide - Attach to Manhole Guard to keep hoses, cords, and other lines in place and tangle-free.

Lid - Temporarily covers the manhole opening without removing the Manhole Guard.

| Item          | No.    | Price / Each |
|---------------|--------|--------------|
| Manhole Guard | CHW201 | call         |
| Hose Guide    | CHW207 | call         |
| Lid           | CHW209 | call         |



### **Manhole Guard Rail**

#### Surround and protect an open manhole.

- 42" high guard rail stands in a 33" x 33" area
- · Strong, 1" tubular .078" gauge steel construction is safety yellow for high visibility
- · Rail locks open; two hooking chains for protected entry and exit
- Collapses to 44" square x 4" for easy portability and storage
- · Hang hazard warning signs on the rail with Snap Hook Loop (sold separately)

| -1  | Item                              | No.    | Price / Each |
|-----|-----------------------------------|--------|--------------|
| -!! | Manhole Guard Rail                | CHW303 | call         |
|     | Item                              | No.    | Price / Each |
|     | Snap Hook Loop, 1 1/2" x 2 13/16" | HTL175 | call         |

### **Manhole Lid Lifter**

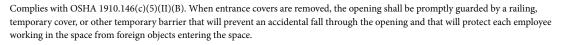
Lift and move manhole covers quickly and easily.

- · One-piece cadmiumplated steel lifter has necessary leverage to lift the heaviest manhole covers
- · Rubber grips on the handle and foot prevent slips
- 42" overall length

No. CHW421 Price / Each

call







### Confined Space Ladder Shield™

Identify confined spaces at the access point.

Attach to fixed ladders on tanks, vessels, dike walls, and other confined spaces where a ladder is required for access. Made of durable aluminum protected by Duck Armor<sup>™</sup>, and fits most ladders.

#### Easy to use:

- Hang the 2 13/16"D U-shaped top over an upper level ladder step; 42"H x 13 1/4"W shield face blocks access to the steps below
- Run the cable-hasp lockout through the pre-punched holes in the Confined Space Ladder Shield<sup>™</sup>, and around the ladder steps
- Pull cable tight
- Secure the cable-hasp lockout with padlock

PERSONALIZE IT!

#### Custom Ladder Shield™

#### Confined Space Ladder Shield™ Kit includes:

- 1 Confined Space Ladder Shield™
- 1 Twist 'n Lock Cinch Lockout
- 1 Padlock with key

| Item                         | No.      | Price / Each |
|------------------------------|----------|--------------|
| Ladder Shield™ Kit           | KLB450   | call         |
| Replacement Padlock          | KDL816RD | call         |
|                              |          |              |
| Item                         | No.      | Price / Each |
| Replacement Cinch<br>Lockout | KDD640   | call         |

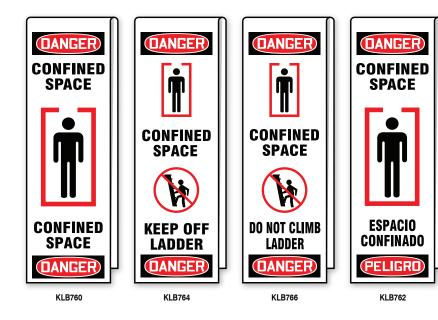


29 CFR Subpart X 1926.1053(b)(8) ... a barricade shall be used to keep the activities or traffic away from the ladder.





Back View



### **Confined Space Ladder Shield™ Wraps**

Stop unauthorized access onto ladders leading into confined spaces.

- · Install over fixed ladders attached to the outside of a confined space
- · Durable, flexible reinforced vinyl with metal grommets at the ends
- Large, bold safety messages with graphic
- Overall measurement is 87"H x 13"W
- Finished in-place look measurement is 42" x 13"

#### Ladder Shield™ Wrap Kit includes:

1 – Ladder Shield™ Wrap

| 1 – Padlock with | key |
|------------------|-----|
|------------------|-----|

494









### PERSONALIZE IT!

**Custom Ladder Shield™ Wraps** Available in custom legends. Please contact us for a quote, and refer to part number **KLB755** for a kit and **KLB655** for wrap only.

ACCUFORM. | Identification Products that Inform, Protect, & Motivate® Your Workforce.

#### Permits & Labels

### **CONFINED SPACE**

### **Permit Holder Board**

Board communicates confined space requirements and holds related permits.

- · Hang or set board near or at entrance of confined space to be readily seen by all
- · Features large sign legend with clear acrylic pocket
- Holds 8 1/2" x 11" entry permit sheets (available separately)
- · Constructed of durable PVC

Price / Each

call

- · Measures 12"H x 19"W with mounting holes
- · Not recommended for outdoor use



CBS131

### PERSONALIZE IT!

We will create one with your design in mind. Order CBS555 and provide us the following specifications dimensions, message, color(s), and company logo, if required. We can provide a proof upon request.



### **Confined Space Permit Station**



DANGER

CONFINED

SPACE

#### Make permits accessible where they are needed – at the site.

- 14" x 20" aluminum board
- · Permanently mounted, clear, plastic holder and flip-top lid protects pads of permits from the elements
- · Mount at or near job site, making permits easily accessible

| No.    | Price / Each |
|--------|--------------|
| CBS420 | call         |
|        |              |

### **Confined Space Labels**

Sold in Adhesive Vinyl packaged, or Adhesive Dura-Vinyl™ individually. When ordering, add material code after part number.

|             | Adhesive Vinyl – VSP | Dura-Vinyl™ – XVE |
|-------------|----------------------|-------------------|
| Size        | Price / Pkg.         | Price / Each      |
| 3 1/2" x 5" | call / Pkg. of 5     | call              |
| 6" x 6"     | call / Pkg. of 5     | call              |

### **Entry Permit Sheets**

Entry permits are required at the time of entry – then kept as a permanent record, documenting the entry procedure.

- Easy to write on 8 1/2" x 11" sheets
- · Easily displayed in Confined Space
- Permit Holder Board · Conveniently packaged in
- easy-to-tear-off pads 100 sheets per pad



Permit Sheets - Checklist Shown

| Item               | No.    | Price / Pad of 100 |
|--------------------|--------|--------------------|
| Checklist          | CBS244 | call               |
| Entry Permit       | CBS246 | call               |
| Sewer Entry Permit | CBS248 | call               |



DANGEF

CONFINED SPACE AUTHORIZED

§ 1910.146 (e) (1) . . .the employer shall document the completion of measures required by preparing an entry permit... (3) The completed permit shall be made available at the time of entry to all authorized entrants, by posting it at the entry portal or by any other effective means...

DANGER

CONFINED SPACE DO NOT ENTER

| 3 1/2" x 5"                                 | LCSP266     | 3 1/2" x 5"               | LCSP240 | 3 1/2" x 5"     | LCSP001  | 3 1/2" x 5"                        | LCSP242                                   |                 | ENTER<br>AN BE FATAL<br>PERMIT ONLY       |
|---|-------------|---------------------------|---------|-----------------|--|------------------------------------|---|-----------------|---|
| CONFINE<br>CONFINE<br>PERMIT<br>3 1/2" x 5" | SPACE<br>BY | CONFINE<br>ENTR<br>PERMIT | Y BY    | DO NO<br>CONFIN | EER<br>T ENTER<br>D SPACE<br>REQUIRED<br>LCSP268 | FO<br>CONFIN<br>ENTRY PF<br>BEFORE | LLOW<br>ED SPACE<br>BOCEDURES<br>ENTERING | PERMIT<br>CONFI | NEER<br>REQUIRED<br>NED SPACE<br>OT ENTER |

CONFINED

SPACE

More Products on Our Website! | **ACCUFORM**. |



DANGE

**CONFINED SPACE** 

Signs

### **Confined Space Signs**

| Time         CONFINED           CONFINED         NCSP116           10° x 14"         MCSP002           14" x 20"         MCSP010  | CONFINED SPACE<br>AREA<br>ENTRACE PERMIT<br>10" x 14" MCSP109  | CONFINED SPACE<br>AUTHORIZED<br>PERSONNEL ONLY<br>7" x 10" MCSP140<br>10" x 14" MCSP141<br>14" x 20" MCSP011   | Image: Construction of the construction of | CONFINED SPACE<br>ANTHONIZED<br>PROCINE ONLY<br>PROCESSION<br>CONFINADO<br>SCALO PERSONAL<br>ANTORIZEDO<br>14" x 10" SBMCSP141<br>20" x 14" SBMCSP111           | CONFINED<br>SPACE<br>DO NOT ENTER           7" x 10"         MCSP006<br>10" x 14"           10" x 14"         MCSP230<br>14" x 20"                                    | CONFINED<br>SPACE<br>DO NOT ENTER<br>ELIGRD<br>ESPACIO<br>CONFINADO<br>NO ENTRE<br>14" x 10" SBMCSP230<br>20" x 14" SBMCSP240   |
|---|--|--|--|---|---|---|
| CONFINED SPACE<br>DO TOT ENTER<br>WITHOUT PERMIT<br>10" x 7" MCSP147<br>14" x 10" MTDX038<br>20" x 14" MCSP049  | CONFINED SPACE<br>DO NOT ENTER WITHOUT PERMIT<br>NON X 14" MCSP030   | CONFINED SPACe           CONFINED SPACe           PERMIT ONLY           7" x 10"         MCSP133           10" x 14"         MCSP134           14" x 20"         MCSP143   | CONFINED SPACe           ENTER BY           PERMIT ONLY           7" x 10"         MCSP001           10" x 14"         MCSP001           14" x 20"         MCSP047   | CONFINED SPACE<br>ENTER BY PERMIT<br>ONLY<br>ESPACID CONFINADO<br>ESPACID CONFINADO<br>ENTRAR SÓLI CON<br>PERMISO<br>14" × 10" SBMCSP134<br>20" × 14" SBMCSP143 | Confined Space.<br>Enter by<br>permit only.<br>14" x 10" MRSP104  | CONFINED SPACE           CONFINED SPACE           ENTRY BY PERMIT           0NLy           7" x 10"           10" x 14"           14" x 20"           MCSP018           14" x 20" |
| CONTRESPECTIVE<br>CONTRESPECT<br>ENTRY & FERMIT ONLY<br>FEELCOST<br>BALL<br>ENTRY & FERMIT ONLY<br>ESTATUS<br>SER ECCSTA<br>PERMISO E ENTRADA<br>T'* X 10" SBMCSP113M<br>10" x 14" SBMCSP126M<br>14" x 20" SBMCSP129M | LAUNCE CONTINUE<br>CONTINUE SACE<br>PERMIT ONLY<br>EFACIO RESTRUCION<br>ESPACIO RESTRUCION<br>ESPACION<br>ESPACION<br>ESPACION<br>ESPACION<br>ESPACION<br>ESPACION<br>ESPACION<br>ESPACION<br>ESPACION<br>ESPACION<br>ESPACION<br>ESPACION<br>ESPACION<br>ESPACION<br>ESPACION<br>ESPACION<br>ESPACION<br>ESPACION<br>ESPACION<br>ESPACION<br>ESPACION<br>ESPACION<br>ESPACION<br>ESPACION<br>ESPACION<br>ESPACION<br>ESPACION<br>ESPACION<br>ESPACION<br>ESPACION<br>ESPACION<br>ESPACION<br>ESPACION<br>ESPACION<br>ESPACION<br>ESPACION<br>ESPACION<br>ESPACION<br>ESPACION<br>ESPACION<br>ESPACION<br>ESPACION<br>ESPACION<br>ESPACION<br>ESPACION<br>ESPACION<br>ESPACION<br>ESPACION<br>ESPACION<br>ESPACION<br>ESPACION<br>ESPACION<br>ESPACION<br>ESPACION<br>ESPACION<br>ESPACION<br>ESPACION<br>ESPACION<br>ESPACION<br>ESPACION<br>ESPACION<br>ESPACION<br>ESPACION<br>ESPACION<br>ESPACION<br>ESPACION<br>ESPACION<br>ESPACION<br>ESPACION<br>ESPACION<br>ESPACION<br>ESPACION<br>ESPACION<br>ESPACION<br>ESPACION<br>ESPACION<br>ESPACION<br>ESPACION<br>ESPACION<br>ESPACION<br>ESPACION<br>ESPACION<br>ESPACION<br>ESPACION<br>ESPACION<br>ESPACION<br>ESPACION<br>ESPACION<br>ESPACION<br>ESPACION<br>ESPACION<br>ESPACION<br>ESPACION<br>ESPACION<br>ESPACION<br>ESPACION<br>ESPACION<br>ESPACION<br>ES | CONFINED SPACE           ENTRY CAN BE FATAL           ENTRY CAN BE FATAL           ENTER BY PERMIT ONLY           7" x 10"         MCSP003           10" x 14"         MCSP054           14" x 20"         MCSP048 | CONFINED SPACE<br>ENTRY PERMIT<br>NOT REQUIRED   | CONFINED SPACE<br>ENTRY END<br>EQUIRED<br>CALL YOUR SUPERVISOR<br>10" x 14" MCSP062   | CONFINED SPACE           ENTRY PERMIT REQUIRED           No.           7" x 10"           10" x 14"           MCSP125   | Literature         Million           Definition         Billion           Billion         Billion           7" x 10"         MCSP102           10" x 14"         MCSP104          |
| Confined space           Confined space           KEEP OUT           7" x 10"         MCSP108           10" x 14"         MCSP101           14" x 20"         MCSP050   | CONFINED SPACE<br>KEEP OUT<br>UNLESS AUTHORIZED<br>10" x 14" MCSP023   | CONFINED SPACE<br>LOCK OUT<br>DO TAG OUT<br>REQUIRED BEFORE ENTRY<br>10" x 14" MCSP111   | CONFINED SPACE           PERMIT NOT REQUIRED           7" x 10"           10" x 14"           MCSP046  | CONFINED SPACE           DEPERMIT REQUIRED           DO NOT ENTER           10" x 14"           10" x 14"           14" x 20"                                   | CONFINED SPACE<br>PERMIT REQUIRED<br>FOR ENTRY  | CONFINED SPACE<br>PERMIT REQUIRED<br>PRIOR TO ENTRY<br>10" x 10" MCSP131<br>10" x 14" MCSP031   |
| DO NOT ENTER<br>DO NOT ENTER<br>CONFINED SPACE<br>PERMIT REQUIRED<br>7" x 10" MCSP132<br>10" x 14" MCSP035  | FOLLOW           POLLOW           CONFINED SPACE           ENTRY PROCEDURE           7" x 10"           MCSP012           10" x 14"           MCSP056           14" x 20"  | NON-PERMIT           NON-PERMIT           CONFINED SPACE           AUTHORIZED PERSONNEL ONLY           7" x 10"           10" x 14"  | NON-PERMIT<br>CONFINED SPACE<br>AITWINED PESSONAL ONLY<br>ESPACIO CONTINUED<br>OU PERMISS<br>SUB TROMMA MINUSSON<br>SUB TROMMA MINUSSON<br>SUB TROMMA MINUSSON<br>SUB TROMMA MINUSSON<br>SUB TROMMA MINUSSON   | VICTOR         MCSP07           10" x 14"         MCSP07           10" x 14"         MCSP05           14" x 20"         MCSP045                                 | PERMIT REQUIRED<br>PERMIT REQUIRED<br>CO NOT ENTER<br>PERMITES PACE<br>DO NOT ENTER<br>PERMITES<br>SE REQUIERE PERMISO<br>PICHIBAS<br>PICHIBAS<br>14" x 10" SBMCSP058 | CONFINED SPACE<br>ENTER BY<br>PERMIT ONLY<br>7" x 10" MCSP606<br>10" x 14" MCSP609  |



29 CFR § 1910.146(c)(2) If the workplace contains permit spaces, the employer shall inform exposed employees, by posting danger signs or by any other equally effective means, of the existence and location of and the danger posed by the permit spaces. Note: A sign reading DANGER — PERMIT REQUIRED CONFINED SPACE DO NOT ENTER or using similar language would satisfy the requirement for a sign.

| How to Order Signs: I Select Sign Part Number:<br>10" x 14" MCSP002 |          |              |       |            | For Each, Add Material Code:<br>Plastic - VP = MCSP002VP |            |         | For Package, Add Material Code & 10:<br>Plastic – VP = MCSP002VP10 Save 10 |        |                |
|---|----------|--------------|-------|------------|--|------------|---------|--|--------|----------------|
|   | Adhesive | e Vinyl – VS | Plast | ic – VP    | Alumin   | um – VA *  | Dura-Vi | nyl™ – XV  | Dura-P | lastic™ – XT * |
| Size  | Each     | Pkg. of 10   | Each  | Pkg. of 10 | Each   | Pkg. of 10 | Each    | Pkg. of 10   | Each   | Pkg. of 10     |
| 7" x 10"  | call     | call         | call  | call       | call   | call       | call    | call   | call   | call           |
| 10" x 14"   | call     | call         | call  | call       | call   | call       | call    | call   | call   | call           |
| 14" x 20"   | call     | call         | call  | call       | call   | call       | call    | call   | call   | call           |
|   |          |              |       |            |  |            |         |  |        |                |

\* VA and XT signs are protected by Duck  $\mathsf{Armor}^{\scriptscriptstyle\mathsf{TM}}$  – see inside front cover

> Additional materials are available for a variety of performance needs - see page 77

#### Signs & Stencils

### Confined Space Stencils

#### Mark confined spaces that are otherwise difficult to label by using ink or paint stencils.

- Mylar plastic stencils
- Fits a 7" x 10" image area
- · Header line has approx. 2"H letters
- Message area has 1"H letters



| )<br>are<br>by | DANGER<br>CONFINED<br>SPACE |                            | CONFINI<br>AREA | GER<br>ED SPACE<br>ENTRY<br>REQUIRED | DANGER<br>CONFINED SPACE<br>AUTHORIZED<br>PERSONNEL ONLY |  |  |
|----------------|-----------------------------|----------------------------|-----------------|--------------------------------------|--|--|--|
|                | 7" x 10"                    | CST710                     | 7" x 10"        | CST712                               | 7" x 10"   | CST714                                   |  |
| etters         |                             | GER<br>ED SPACE<br>T ENTER | CONFIN          | ED SPACE                             | PERMIT<br>CONFIN   | IGER<br>REQUIRED<br>ED SPACE<br>DT ENTER |  |
|                | 7" x 10"                    | CST716                     | 7" x 10"        | CST718                               | 7" x 10"   | CST720                                   |  |

**Stencil Inks** 

Spray sharp, clean edge with aerosol stencil inks.



To order, add color code after part number: White – WT, Red – RD, Black – BK, Blue – BU, Green – GN, Orange – OR, Yellow – YL

Confined Space Stencils can be customized with facility specific information. Call, fax, or email us for a quote; refer to number **CST555** and be sure to include your layout and checklist requirements, and also the number of stencils required.

 No.
 Price / Each

 PMA162
 call



### **Magnetic Confined Space Signs**

Ideal for frequent changing of signs on tanks, vessels, and other ferrous metal surfaces.

- Easily apply, move, and re-apply to most steel and ferrous metal surfaces
- Magnetic ferrite particles embedded in synthetic rubber base with printable vinyl surface
- · Resists cracking and chipping; flexible to mount on curved surfaces



PERSONALIZE IT!

Magnetic confined space signs can be customized with facility specific information. Call, fax, or email us for a quote; refer to number **CSM555** and be sure to include your layout and checklist requirements, and also the number of signs required.

### Fold-Ups®

#### Set out free-standing signs to identify temporary hazardous conditions.

- Message repeated on both panels
- · Impact-resistant plastic
- 7" x 5" clear pocket for holding a tag or folded permit sheet







Fold-Ups<sup>®</sup> can be customized with facility specific information. Call, fax, or email us for a quote; refer to number **PFR555** and be sure to include your layout and checklist requirements, and also the number of Fold-Ups<sup>®</sup> required.

| Quantity breaks available. Contact us for a quote. |        |  |  |  |
|--|--------|--|--|--|
| Item No.   |        |  |  |  |
| Custom Fold-Ups®                                   | PFR555 |  |  |  |

### **Reversible Fold-Ups®**

- Flip and fold to reveal second message
- Constructed of corrugated plastic





Customize with facility specific information. Call, fax, or email us for a quote; refer to number **PFE455**.

